



- A15 domestic rating
- · Click the grating in and out, no screws required
- Designed in accordance with EN 1433
- Easy to assemble
- · Quick waterflow drainage
- External ribs provide improved anchoring between concrete and HDPE and provides better strength and
- · High mechanical and chemical resistance
- Lightweight
- Easy to carry


# **Dimensions**

1000mm Length External width 135mm External Height 120mm Internal Width 100mm Internal Height 90mm Materials PP-PE Weight 1.25kg

# **Ancillaries**

## NICE 90 Quadboxes

Galvanised Quad box Polypropylene Quad box



### **NICE 90 Stop Ends**

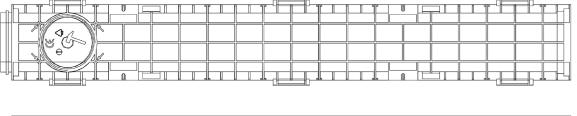
NICE 90 End Caps can can be used at the end of your channel runs to stop the flow of water.

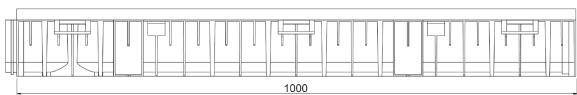


#### NICF 90 Outlets

NICE 90 110mm Vertical Outlet attaches directly underneath the channel. Allowing pipes to be connected to the channel and to take the surface water away to underground drainage systems.









Detail A

